

Accessories – Product Specific

	TOOL TYPES	PART NUMBER	DESCRIPTION
	D Series	278373	2.8 ins long Soft grip sleeve for operator
	Straight and	278383	3.1 ins long comfort
	Angle Head	278393	3.4 ins long
	Tools	278403	4.1 ins long
	SC-A/L	70442	Side handle
	D Series	70442	For applications above 35 in lb on straight case
	SD-A/L	467033	tools and 88 in Ib on pistol grip tools
	2F	288043	
	2A89	280903	
	SB	443703	
\frown	SBP	307683	
	SC-A/L SCP	39433/280893 307683	Suspension bail (supplied with tool)
	2D/D	39433	Suspension bail (supplied with tool)
	S4	280893	
	S5	436223	
	SC-A/L	95842	
0	D/2D-A/L	70082	Suspansion shackle for barizontal
26	2F89	69952	
	H/4H		
	H489-200	69942	
	D/2D-A/L	77722	Offset exhaust with ¹ / ₄ " BSP silencer which
	S5	82162	Operating lever – factory fitted only
	SMF	438743	Pistol arin
	02	1007.10	
	SNAF	420042	Clutch locking ring to make the clutch
T	SIVIE	430703	adjustment tamperproof
B		438713	Power Cable (UK)
	SME	438723	Power Cable (Europe)
J.		438733	
			(USA – Appropriate cable supplied with tool)
			Vacuum pick-up attachments
	30/30	14102	
	SB	464103	
	S5/SC	464753	Finder Sleeve Blank – Steel
	SD-A/L S4 S5 SC-A/L D/2D-A/L 2F89 H/4H H489-200 D/2D-A/L S5 SME SME SME SME SME SME SME SME SB S5/SC S5/SC S5/SC S5/SC S5/SC	467003 280893 436223 95842 70082 69952 70042 69942 777722 82162 438743 438743 438963 438713 438723 438733 108892 75152 74762 464103 464093	can be removed to pipe the exhaust away Operating lever – factory fitted only Pistol grip Clutch locking ring to make the clutch adjustment tamperproof Power Cable (UK) Power Cable (Europe) Power Cable (Europe) Power Cable (flying lead – not for Europe) (USA – Appropriate cable supplied with tool) Vacuum pick-up attachments 1/4" hex (F6.3) 1/4" hex (F6.3) 5/16" hex (includes 1.5m of 4mm hose) Finder Sleeve Blank – Plastic Finder Sleeve Blank – Steel



Accessories – Angle Heads and Adaptors


TOOL TYPES	PART NUMBER	DESCRIPTION			
SC S5	437833 91502	90° Angle He A ¹ /4"/ ⁵ / ₁₆ " ¹ /4"/ ⁵ / ₁₆ "	ead, ¹ /4" hex inser B (ins) 1.42 1.42	rt (D6.3) output C (ins) 0.375 0.375	
		90° Angle He A	ead, ¹ /4" square o B (ins)	B 90°	
SC	437843	А ¹ /4"/ ⁵ /16"	1.22	C (ins) 0.394	
S5	91492	¹ /4"/ ⁵ /16"	1.30	0.375	
SC/S5	91532	45° Angle H e A – ¹ /4"/ ⁵ / ₁₆ "	45° Angle Head , ¹ /4" hex insert (D6.3) output A – ¹ /4"/ ⁵ / ₁₆ "		
SC/S5	91522	45° Angle Head , ¹ /4" square output A – $1/4$ "/ $5/16$ "			28 45° A

Desoutter recommends a steel clutch case with SC screwdrivers when fitting an angle head. Maximum torques: SC/S5 types – 3.3 ft lb

TOOL TYPES	PART NUMBER	DESCRIPTION	N	
2D472 2D4872	70872 70902 9742 9752	10mm A/F 13mm A/F	(supplied with tool)	
2D472 2D4872	14392		ve adaptor h part no. 9742	0.445" hex
		Square dri	ve adaptor	
H410	14422	A ³ /8"	B (ins) 1.89	[⋬] ┍╾┎╴ ╎ ┝────┐
11410	14422	³ /8 1/2"	1.81	⋠┝═┶╼┧┝╾╾╾┛ ╡┝┱╾╴╒╶──╼╡
	14482	1/2"	3.00	



Accessories – Suspension Balancers and Holster



SPRING SUSPENSION BALANCERS

PICTURE REF	TOOL TYPE	PART NUMBER	CAPACITY MINIMUM	CAPACITY MAXIMUM	CABLE TRAVEL	WEIGHT	OVERALL LENGTH
			lb	lb	ft	lb	ins
Α	1DU	52542	0	1.1	4.9	1.3	9.1
Α	2DU	50522	1.1	2.2	4.9	1.3	9.1
A	3DU	52862	1.1	3.1	4.9	1.3	9.1
A	4DU	50532	2.2	4.4	4.9	1.3	9.1
A	5DU	50542	3.1	5.3	4.9	1.3	9.1
Α	10D	50052	4.4	11.0	7.8	6.0	14.5
A	15D	50062	11.0	15.4	7.8	7.1	14.5
A	22D	50072	13.2	22.0	7.8	7.1	14.5

Additional support chain fitted as standard

HOSE REEL SUSPENSION BALANCERS

PICTURE REF	TOOL TYPE	PART NUMBER	CAPACITY MINIMUM	CAPACITY MAXIMUM	FLOW RATE	HOSE TRAVEL	WEIGHT	LENGTH
			lb	lb	scfm	ft	lb	ins
В	1HU	52702	0	1.1	15.0	4.9	2.6	6.8
В	3HU	51462	1.1	3.1	15.0	4.1	2.6	6.8
В	4HU	51472	1.5	4.4	15.0	4.1	3.1	6.8
В	4HI	51722	1.5	4.4	19.7	3.2	3.1	6.8

Additional support chain fitted as standard

Pistol grip hose reel balancer conversion kit 3HU and 4HU Balancers – Part No. 107403 4HI Balancer – Part No. 115193

SPRING SUSPENSION SELF-LOCK BALANCERS

PICTURE REF	TOOL TYPE	PART NUMBER	CAPACITY MINIMUM	CAPACITY MAXIMUM	CABLE TRAVEL	WEIGHT	OVERALL LENGTH
			lb	lb	ft	lb	ins
С	105	50572	4.4	11.0	7.8	6.0	14.5
С	155	50582	11.0	15.4	7.8	7.1	14.5
С	225	50592	13.2	22.0	7.8	7.1	14.5

Additional support chain fitted as standard

REACTION FREE SELF-LOCK BALANCERS

PICTURE REF	TOOL TYPE	PART NUMBER	CAPACITY MINIMUM	CAPACITY MAXIMUM	CABLE TRAVEL	WEIGHT	OVERALL LENGTH
			lb	lb	ft	lb	ins
D	2R	54422	1.5	2.9	5.5	1.1	4.9
D	4R	54432	2.2	4.4	5.5	1.1	12.3
E	5R	54442	3.7	7.7	7.8	5.1	12.3
E	10R	54452	6.6	13.2	7.8	5.1	12.3

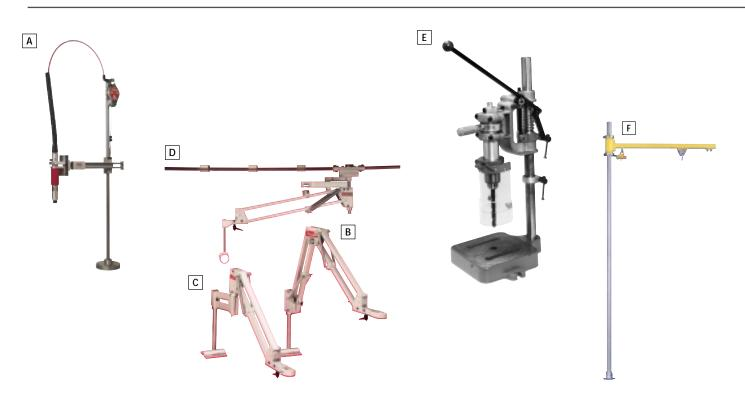
For increased safety use of an additional support chain is advised

TOOL HOLSTER

PICTURE REF	TOOL TYPE	PART NUMBER	ADJUSTING ANGLE	INTERNAL DIAMETER	EXTERNAL DIAMETER	TOTAL WIDTH	WEIGHT	HEIGHT
				ins	ins	ins	lb	ins
F	DTH-42	107892	140°	1.65	3.43	4.6	2.0	5.2



Accessories – Stands



BENCH STANDS

PICTURE REF	ТҮРЕ	HEIGHT	MAXIMUM VERTICAL STROKE	MINIMUM REACH	MAXIMUM REACH	CLAMP RANGE	
		ins	ins	ins	ins	mm	
Α	D53	44.5	23.6	8.7	22.8	26-38	
Α	D53X	44.5	23.6	6.9	26.8	26-38	

BALANCING ARMS

PICTURE REF	TYPE	ТҮРЕ	MAXIMUM VERTICAL STROKE	MINIMUM REACH	MAXIMUM REACH	CLAMP RANGE
			ins	ins	ins	mm
В	D57	Pantograph	-	15.8	27.6	25-56
В	D57X	Pantograph	-	17.7	33.5	25-56
С	D58	Pantograph with swivel point in the	-	19.7	29.5	25-56
		centre of the arm				
D	D59	Rail mounted arm	11.8	22.3	25.6	25-56

LEVER OPERATED STANDS

PICTURE REF	ТҮРЕ	HEIGHT	WIDTH	DEPTH	Maximum Vertical Stroke	CLAMP SIZE
		ins	ins	ins	ins	mm
E	D54	16.0	9.5	8.1	1.8	36
E	R55S	24.0	10.6	9.7	2.3	Flat face

BENCH MOUNTED SWINGING ARM


PICTURE REF	ТҮРЕ	HEIGHT	HORIZONAL STROKE	CAPACITY
		ins	ins	lb
F	66542	63	19.7	22

BENCH TIDY

The Desoutter range of accessories also include Bench Tidy, a versatile system of uprights and tracking designed to suspend a tools, present components and ensure the workplace is clean. Ask for further details please ask for Installation Accessories Catalogue part number LT1395.



Accessories - Torque Measurement



PRESET TORQUE ADJUSTABLE SCREWDRIVERS - FOR TIGHTENING

PICTURE REF	TOOL TYPE	PART NUMBER	TORQUE RANG	TORQUE RANGE INCREMENTS		S	OUTPUT	LENGTH	WEIGHT
			metric	imperial	metric	imperial		ins	lb
Α	AS-120	81892	10-120 cNm	-	1 cNm	-	1/4" fem. hex.	6.6	0.35
Α	AS-600 ¹	81922	1-6 Nm	-	0.1 Nm	-	1/4" fem. hex.	7.3	0.75
A	AS-900 ¹	81942	4-9 Nm	-	0.1 Nm	-	1/4" fem. hex.	7.3	0.75
Α	AS-07	81902	-	10-120 ozf in	-	1 ozf in	1/4" fem. hex.	6.6	0.35
A	AS-50 ¹	81932	-	5-50 lbf in	-	1 lbf in	1/4" fem. hex.	7.3	0.75
Α	AS-80 ¹	81952	-	40-80 lbf in	-	1 lbf in	1/4" fem. hex.	7.3	0.75

¹⁾ Supplied with 'T' bar

DIAL INDICATING TORQUE SCREWDRIVERS - FOR MEASURING + TIGHTENING

PICTURE REF	TOOL TYPE	PART NUMBER	TORQUE RANG	TORQUE RANGE INCREMENTS		S	OUTPUT	LENGTH	WEIGHT
			metric	imperial	metric	imperial		ins	lb
В	TS-050	81852	0-50 cNm	0-70 ozf in	2 cNm	5 ozf in	1/4" fem. hex.	7.0	0.44
В	TS-100	81862	0-100 cNm	0-140 ozf in	5 cNm	10 ozf in	1/4" fem. hex.	7.0	0.44
В	TS-250 ¹	81872	0-250 cNm	0-20 lbf in	10 cNm	1 lbf in	1/4" fem. hex.	10.0	1.1
В	TS-500 ¹	81882	0-500 cNm	0-40 lbf in	20 cNm	2 lbf in	1/4" fem. hex.	10.0	1.1

¹⁾ Supplied with 'T' bar

DIAL INDICATING TORQUE WRENCHES - FOR MEASURING + TIGHTENING

PICTURE REF	TOOL TYPE	PART NUMBER	TORQUE RAN	GE	INCREMEN	TS	OUTPUT	LENGTH	WEIGHT	A	В
			metric	imperial	metric	imperial		ins	lb	ins	ins
С	TW-4	81962	0.3-4 Nm	3-35 lbf in	0.1 Nm	1 lbf in	1/4" sq	10.0	1.2	0.43	2.13
С	TW-13	81972	0.5-13.5 Nm	4-120 lbf in	0.5 Nm	2 lbf in	³ /8" sq	10.0	1.2	0.43	2.28
С	TW-27	81982	1-27 Nm	1-20 lbf ft	1 Nm	0.5 lbf ft	³ /8" sq	10.0	1.2	0.43	2.28
С	TW-80	81992	6-80 Nm	5-60 lbf ft	2 Nm	1 lbf ft	¹ /2" sq	17.9	3.0	0.79	2.95
С	TW-160	82002	10-160 Nm	6-120 lbf ft	2.5 Nm	2 lbf ft	1/2" sq	21.1	3.0	0.79	2.95

TMP220 BENCH TOP TORQUE METER

PICTURE REF	TORQUE RANGE	NICAD BATTERIES	APPROX BATTERY LIFE	CHARGING TIME	WEIGHT	DIMENSIONS	120V CHARGER (USA)	230V CHARGER (EUROPE)	230V CHARGER (UK)
	scale		hours	hours	lb	ins	part no.	part no.	part no.
	scale		rioui s	Tiours	u	1115	part no.	part no.	part no.

Suitable for ratchet tools and shut off tools up to 10Nm (100 in lb)

- Switchable for first peak, max. peak and continuous monitoring
- Accuracy ± 0.5% of full scale
- Switchable metric or imperial torque readout
- RS232 output for data recording by computer

- · Lightweight and compact, supplied with charger
- Joint simulator kit supplied part no. 54392
- Vice bar fitted for rigid mounting
- Printer paper part no. 345953 order separately

• To order spare charger 120v (USA) part no. 345623, 220v (Europe) part no. 345613, 240v (UK) part no. 345603



SIGMA 2001 – MEASURING UNIT

- · Maximum peak or continuous monitoring
- Multilingual programming in French, English, German,
- Spanish • Integral CdNi rechargeable battery
- Approximately 8 hour battery life
- For use with static and dynamic transducers
- Sensitivity 0.5-2.5mV/V

DELTA 4000 - MEASURING UNIT

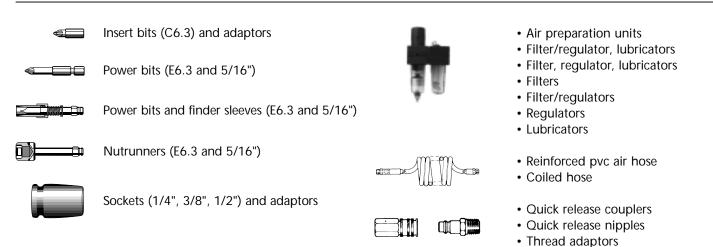


- LED's for OK, below minimum torque, above maximum torque
- Inputs to permit resetting and storing/not storing a result
 Outputs for OK, below minimum torque, above maximum torque, torque reached and analog torque output

- Transducer load 1-10,000 Nm
- Function to allow joint type to be selected (hard/standard/ soft/breakaway)
- Special mode for measuring impulse tools
- Memory, up to 1000 results including torque, date and time
- Data can be downloaded to a printer or PC
- Memory, up to 5000 results including torque, date, time and one curve that can be displayed on a PC
- Up to 1000 parameter sets can be stored
- Statistics, ISO and CNOMO:CAM, CPK, Mean, Standard Deviation ...

Full details of the Georges Renault range of measuring equipment can be found in other catalogues. Please ask for details.

Accessories



Full details of the Desoutter range of accessories can be found in the catalogues detailed below.

Desoutter @

1.1 Consumables

- Screwdriver Bits
- Suction Screw Pick-up
- Impulse/Impact Bits
- Bit holders
- Adaptors
- Nutrunners
- Bottle Cap Drivers
- Sockets
- Stud Runners

Part No. LT1393





1.2 Installation

- Air Supply and Preparation Equipment
- Stands
- BalancersBench Tidy

Part No. LT1395

Due to be released later this year





Screwfeeders and Torque Motors

Screwfeeders





Ask for further details from your local sales contact.

Torque Motors











The Desoutter range of torque motors are for use in fixtures, stands or multiple units. The range comprises:

ТҮРЕ	CONTROL	TORQUE RANGE
		ft lb
System 100	Stall Torque	1.5-129
System 200	Minimum Torque Indication	10-129
System 300	Indicated Torque Control	10-129
Shut Off	Torque Controlled Shut Off	0.3-23.6

Please ask for further details from your local sales contact.



Other Products

Drills



Impact Wrenches



Vertical Grinders



Measuring Units

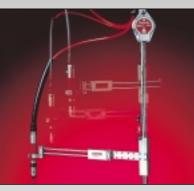




Pneumatic Motors



Installation Accessories



Grinders



Electric Nutrunners





Auto Feed Drills and Tappers



Riveting Tools



Sanders



Assembly Systems



