Parts Manual PL70-A8-2230 01/19/2011





| Model<br>Number | Max. Allov | wable RPM  | Stall T  | Stall Torque Startin |          | g Torque We |      | ight | Gear<br>Ratio | Max. Overhung<br>Load @ Stall* |     |
|-----------------|------------|------------|----------|----------------------|----------|-------------|------|------|---------------|--------------------------------|-----|
|                 | @ Max. hp  | Free Speed | ft. Ibs. | Nm                   | ft. Ibs. | Nm          | lbs. | Kg   | Ralio         | lbs.                           | Kg  |
| A8R-2230        | 64         | 125        | 385      | 522                  | 285      | 386         | 51   | 23.1 | 20.3:1        | 1000                           | 454 |

\* Note: Assume overhung load located at 2.25" (57.15mm) from face of motor.

For additional product information visit our website at http://www.apextoolgroup.com

ZAMPINI AirToolPro.com 1-800-353-4676

Zampini Industrial Group Industrial Air & Electric Tools We Sell Reliability! In Business Since 1987 FREE Expert Assistance - Call Now

# Air Supply:

Connect the motor to an airline with a maximum sustained pressure of 90 psig (6.2 bar). Do not use damaged, frayed or deteriorated hoses. A hose rupture can cause serious injury. Refer to the following chart for minimum airline requirements.

| Model     | Min. Hose I.D. | Air Inlet |  |  |
|-----------|----------------|-----------|--|--|
| A2 Series | 3/8"           | 3/8" NPTF |  |  |
| B4 Series | 3/8"           | 3/8" NPTF |  |  |
| A6 Series | 3/8"           | 3/8" NPTF |  |  |
| A8 Series | 1/2"           | 1/2" NPTF |  |  |

# **General Maintenance:**

# *Important: Provide proper and continuous lubrication to the motor.*

Place a few drops of air tool oil into the air inlet of the motor before attaching the airline.

Before attaching to the motor, blow out the air hose to assure a clean air supply. Make sure the airline filter and lubricator are clean. Use moisture separators to remove water from the airline.

Do not use solvents on the bearings or any parts made of a synthetic material.

Bearings are a press fit. Do not remove unless replacement is necessary.

# Lubrication:

Fill the airline lubricator with Cleco 500021 light air tool oil, available in one-quart (540397) or onegallon (533485) quantities. Adjust the lubricator to dispense eight to ten drops of oil per minute.

A high film strength oil is also available in a quantity of one-gallon (536333). *Note: This oil cannot be used in Atomist type lubricators, use only with Economist or serv-oil type lubricators.* 

Lubricate the gearing with Cleco A123771 grease, available in a 16 oz. container.

# "DO NOT SUBSTITUTE LUBRICANTS!"

The proper grades of oil and grease are essential too the efficient operation of these air motors. Heavy oil will not flow through a lubricator at a satisfactory rate too insure proper lubrication of the motor. Greases that are too stiff will channel and fail to lubricate properly and greases that are too thin will blow out of the motor. Improper lubrication or inadequate lubricants can cause extensive motor damage.

Grease fittings are located on the Motor Housing and Gear Housing, for each stage of gearing. The following quantities of A123771 grease are provided during factory assembly and these same amounts must be provided whenever the air motor is disassembled.

| Model     | Motor  | Gearing (each) |
|-----------|--------|----------------|
| A2 Series | 2 oz.  | 2 oz.          |
| B4 Series | 3 oz.  | 2 oz.          |
| A6 Series | 6 oz.  | 2 oz.          |
| A8 Series | 12 oz. | 4 oz.          |

During normal operation, the motor will loose a small amount of grease through the exhaust making it necessary to add grease at regular intervals. After each 50 hours of operation add the following amounts of A123771 grease to the Motor Housing.

| Model     | Motor Housing |
|-----------|---------------|
| A2 Series | 1.0 oz.       |
| B4 Series | 1.5 oz.       |
| A6 Series | 2.0 oz.       |
| A8 Series | 2.0 oz.       |

## CAUTION: Excessive grease in the Motor Housing will cause a loss of motor performance. Not enough grease can cause premature motor failure.

The Gear Case will lose grease through the motor. The motor will siphon gear grease, saturated with airline oil, through the exhaust. After 200 hours of operation, add the following amounts of A123771 grease into each Gear Housing.

| Model     | Gear Case (each) |
|-----------|------------------|
| A2 Series | 0.5 oz.          |
| B4 Series | 0.5 oz.          |
| A6 Series | 0.5 oz.          |
| A8 Series | 1.0 oz.          |
|           |                  |

Page 2

Zampini Industrial Group AirToolPro.com 1-800-353-4676 FR

# CAUTION: Too much grease in the Gear Case will force the seal out of the front housing.

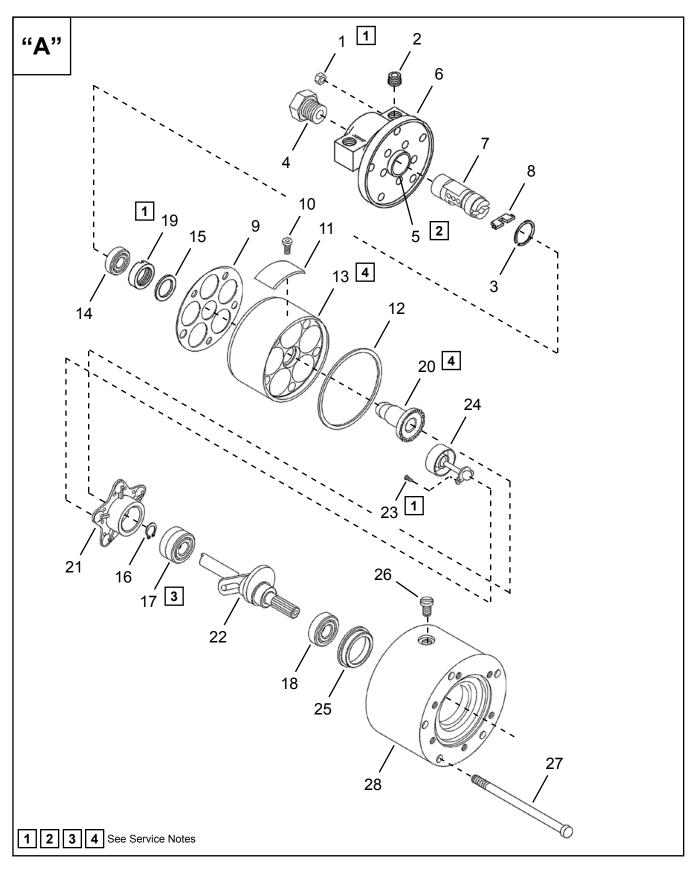
### Inspection:

Thoroughly inspect the air motor every 500 hours of operation or every six months, whichever come first. Inspect immediately if you detect unusual motor or gearing noise. This is usually an indication of low lubricant levels. Replace worn parts using only genuine Cleo replacement parts manufactured by Apex Tool Group.

Page 3

Zampini Industrial Group Industrial Air & Electric Tools ZAMPINI AirToolPro.com 1-800-353-4676

We Sell Reliability! In Business Since 1987 FREE Expert Assistance - Call Now **Cleco**<sup>®</sup> Power Unit



Page 4

Zampini Industrial Group AirToolPro.com 1-800-353-4676

UP Industrial Air & Electric Tools We Sell Reliability! In Business Since 1987 FREE Expert Assistance - Call Now

#### **Illustration "A"**

| Def | Number  | #  | х  | EN   |  |
|-----|---------|----|----|--|--|
| Ref | Number  | #  | ^  | Description                                      |  |
| 1   | C108S   | 5  | 10 | Nut  |  |
| 2   | B110E   | 2  | 2  | Pipe Plug  |  |
| 3   | #V235   | 1  | 3  | Spring   |  |
| 4   | 17749   | 1  | 1  | Reducing Fitting                                 |  |
| 5   | 3VR77   | 1  |    | Bushing  |  |
| 6   | A17738  | 1  |    | Head Assembly (includes Ref. 2, 4, 5)            |  |
| 7   | 508321  | 1  |    | Distributor (includes Ref. 3, 8)                 |  |
| 8   | 3V43    | 1  | 1  | Кеу  |  |
| 9   | 10012PT | 1  | 3  | Gasket   |  |
| 10  | 534820  | 2  | 4  | Drive Screw                                      |  |
| 11  | 530322  | 1  |    | Nameplate  |  |
| 12  | 10011   | 1  | 3  | Gasket   |  |
| 13  | A3V1    | 1  |    | Cylinder   |  |
| 14  | OG196   | 1  | 2  | Bearing  |  |
| 15  | 3V272   | 1  | 1  | Washer   |  |
| 16  | 500741  | 1  | 3  | Retaining Ring                                   |  |
| 17  | 507897  | 1  | 2  | Bearing  |  |
| 18  | 22G155  | 1  | 2  | Bearing  |  |
| 19  | 3V169   | 1  | 2  | Lock Nut   |  |
| 20  | A3V180  | 1  |    | Bevel Gear                                       |  |
|     | 542241  | 1  |    | Socket Plate Assembly (includes Ref. 21, 23, 24) |  |
| 21  | 507742  | 1  |    | Socket Plate                                     |  |
| 22  | 508056  | 1  |    | Driveshaft                                       |  |
| 23  | 3V188   | 10 | 20 | Screw  |  |
| 24  | 542240  | 5  | 5  | Piston   |  |
| 25  | 18364PT | 1  |    | Bearing Liner                                    |  |
| 26  | RG78    | 1  |    | Grease Fitting                                   |  |
| 27  | 526543  | 5  | 5  | Stud   |  |
| 28  | 526546  | 1  |    | Rear Housing (incudes Ref. 25, 27)               |  |

(#) Quantity

(X) Recommended Spare Parts

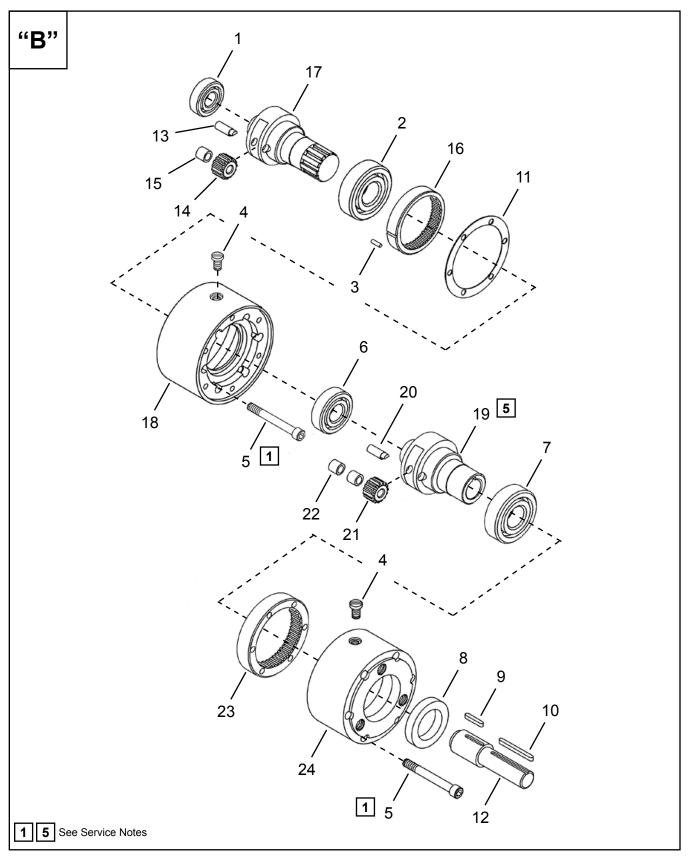
Page 5

Zampini Industrial Group ZAMPINI AirToolPro.com 1-800-353-4676

We Sell Reliability! In Business Since 1987 FREE Expert Assistance - Call Now

PL70-A8-2230 01/19/2011

**Cleco**<sup>®</sup> Double Gearing Assembly



Page 6

Industrial Air & Electric Tools We Sell Reliability! In Business Since 1987 FREE Expert Assistance - Call Now

Zampini Industrial Group

1-800-353-4676

ZAMPINI AirToolPro.com

# **Cleco**<sup>®</sup> **Double Gearing Assembly**

#### Illustration "B"

| Dof |         |    | v  | EN                            |  |
|-----|---------|----|----|-------------------------------|--|
| Ref | Number  | #  | Х  | Description                   |  |
| 1   | 525424  | 1  | 2  | Bearing                       |  |
| 2   | 30075   | 1  | 2  | Bearing                       |  |
| 3   | DP120PT | 1  | 2  | Pin                           |  |
| 4   | RG78    | 2  |    | Grease Fitting                |  |
| 5   | B127D   | 12 | 12 | Screw                         |  |
| 6   | 30076PT | 1  | 2  | Bearing                       |  |
| 7   | 30063PT | 1  | 2  | Bearing                       |  |
| 8   | 30057PT | 1  | 3  | Oil Seal                      |  |
| 9   | 30071PT | 1  | 3  | Кеу                           |  |
| 10  | 30072PT | 1  | 3  | Кеу                           |  |
| 11  | 10010   | 1  | 3  | Gasket                        |  |
| 12  | 30053PT | 1  |    | Spindle                       |  |
| 13  | 10032   | 2  | 4  | Pin                           |  |
| 14  | 540766  | 2  | 4  | Idler Gear (includes Ref. 15) |  |
| 15  | 800160  | 2  | 4  | Bearing                       |  |
| 16  | 10019   | 1  |    | Ring Gear                     |  |
| 17  | 30739PT | 1  |    | Gear Cage                     |  |
| 18  | 30050   | 1  |    | Center Housing                |  |
| 19  | 30051   | 1  |    | Gear Cage                     |  |
| 20  | 30058PT | 2  | 4  | Pin                           |  |
| 21  | A30055  | 2  | 4  | Idler Gear (includes Ref. 22) |  |
| 22  | 11700   | 4  | 8  | Bearing                       |  |
| 23  | 30056PT | 1  |    | Ring Gear                     |  |
| 24  | 30049   | 1  |    | Front Housing                 |  |

(#) Quantity

(X) Recommended Spare Parts

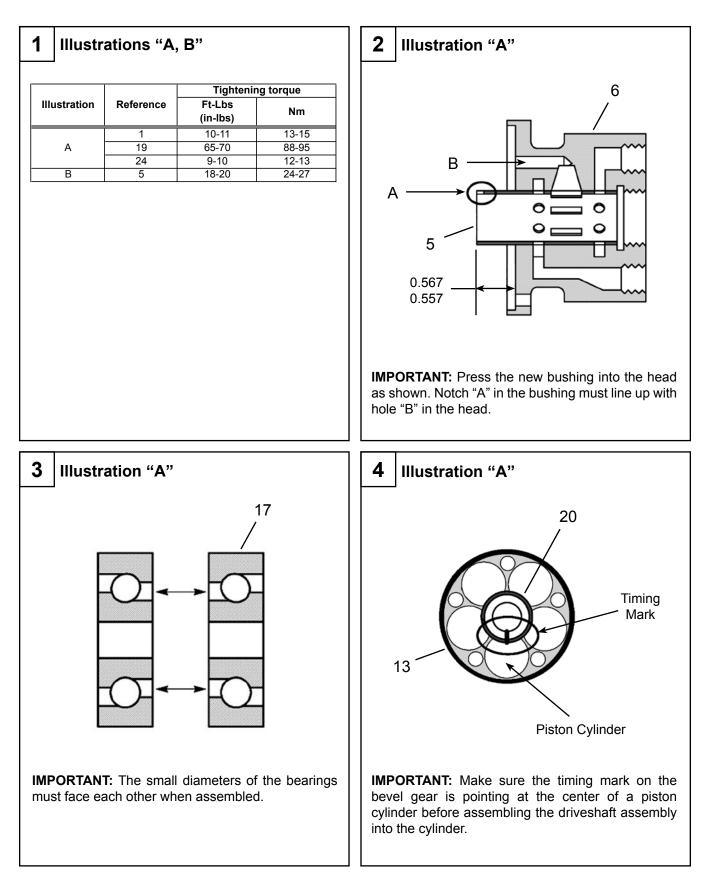
Page 7

Zampini Industrial Group ZAMPINI AirToolPro.com 1-800-353-4676

We Sell Reliability: In Business Since 1987 FREE Expert Assistance - Call Now

# PL70-A8-2230

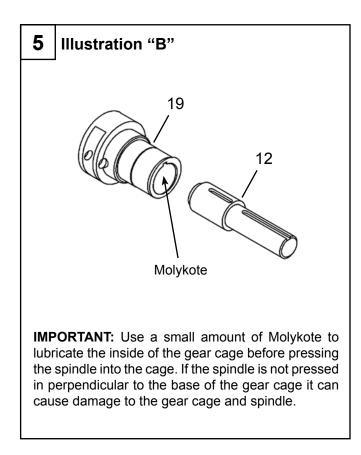
Cleco<sup>®</sup> Service Notes



Page 8



Industrial Air & Electric Tools We Sell Reliability! In Business Since 1987 FREE Expert Assistance - Call Now Cleco® Service Notes



Page 9

Zampini Industrial Group AirToolPro.com 1-800-353-4676

UP Industrial Air & Electric Tools We Sell Reliability! In Business Since 1987 FREE Expert Assistance - Call Now





# **Sales & Service Centers**

**Note:** All locations may not service all products. Please contact the nearest Sales & Service Center for the appropriate facility to handle your service requirements.

Dallas, TX **Apex Tool Group Sales & Service Center** 1470 Post & Paddock Grand Prairie, TX 75050 Tel: 972-641-9563 Fax: 972-641-9674

Los Angeles, CA Apex Tool Group Sales & Service Center 15503 Blackburn Avenue Norwalk, CA 90650 Tel: 562-926-0810 Fax: 562-802-1718

#### Germany Cooper Power Tools GmbH & Co. OHG a company of Apex Tool Group, LLC Postfach 30 D-73461 Westhausen Germany Tel: +49 (0) 73 63/ 81-0 Fax: +49 (0) 73 63/ 81-222

Mexico Cooper Tools de México S.A. de C.V. a company of Apex Tool Group, LLC Vialidad El Pueblito #103 Parque Industrial Querétaro Querétaro, QRO 76220 Tel: +52 (442) 211-3800 Fax: +52 (442) 103-0443 Detroit, MI **Apex Tool Group Sales & Service Center** 2630 Superior Court Auburn Hills, MI 48326 Tel: 248-391-3700 Fax: 248-391-7824

Seattle, WA Apex Tool Group Sales & Service Center 2865 152nd Avenue N.E. Redmond, WA 98052 Tel: 425-497-0476 Fax: 425-497-0496

#### England Cooper Power Tools GmbH & Co. OHG a company of

a company of Apex Tool Group, LLC Unit G Quinn Close Seven Stars Industrial Estate Whitlet Coventry CV3 4LH England Tel: +44-2476-3089 60 Fax: +44-2476-3089 69

#### Brazil

# Cooper Tools Industrial Ltda.

a company of Apex Tool Group, LLC Av. Liberdade, 4055 Zona Industrial - Iporanga 18087-170 Sorocaba, SP Brazil Tel: (011) 55 15 238 3929 Fax: (011) 55 15 228 3260

Houston, TX **Apex Tool Group Sales & Service Center** 6550 West Sam Houston Parkway North, Suite 200 Houston, TX 77041 Tel: 713-849-2364 Fax: 713-849-2047

York, PA **Apex Tool Group Sales & Service Center** 3990 East Market Street York, PA 17402 Tel: 717-755-2933 Fax: 717-757-5063

#### France Cooper Power Tools SAS a company of

Apex Tool Group, LLC Zone Industrielle BP 28 Avenue Maurice Chevalier 77831 Ozoir-la-Ferrière Cedex France Tel: (011) 33 1 64 43 22 00 Fax: (011) 33 1 64 40 17 17 Lexington, SC **Apex Tool Group** 670 Industrial Drive Lexington, SC 29072 Tel: 800-845-5629 Tel: 803-359-1200 Fax: 803-358-7681

# Canada

Apex Tool Group Sales & Service Center 5925 McLaughlin Road Mississauga, Ont. L5R 1B8 Canada Tel: 905-501-4785 Fax: 905-501-4786

#### China

Cooper (China) Co., Ltd. a company of Apex Tool Group, LLC 955 Sheng Li Road, Heqing Pudong, Shanghai China 201201 Tel: +86-21-28994176 Fax: +86-21-51118446

Apex Tool Group, LLC 1000 Lufkin Road Apex, NC 27539 Phone: 919-387-0099 Fax: 919-387-2614 www.apextoolgroup.com Cleco®

PL70-A8-2230/Printed in USA 01/2011/Copyright © Apex Tool Group, LLC

ZAMPINI AirToolPro.com 1-800-353-4676

ID Industrial Air & Electric Tools We Sell Reliability! In Business Since 1987 FREE Expert Assistance - Call Now